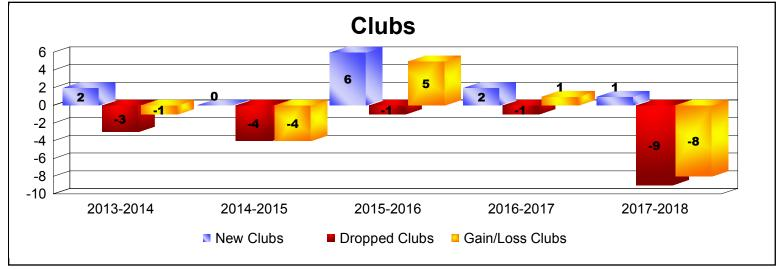
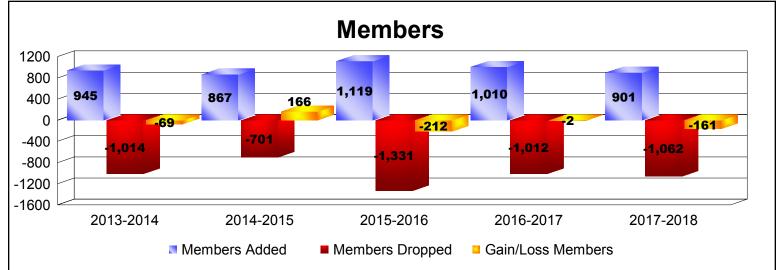
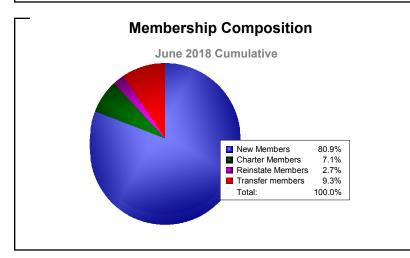
District 356 A

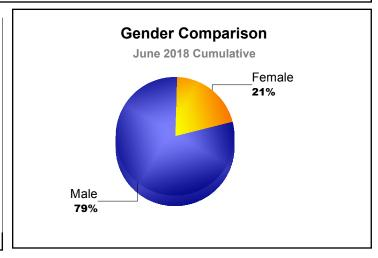
As of June 2018 Cumulative

Year	New Clubs	Dropped Clubs	Gain/ Loss Clubs	New Members	Charter Members	Reinstate Members	Transfer Members	Total Member Added	Total Members Dropped	Gain/ Loss Members
2013-2014	2	-3	-1	750	77	112	6	945	-1014	-69
2014-2015	0	-4	-4	815	9	38	5	867	-701	166
2015-2016	6	-1	5	733	251	131	4	1119	-1331	-212
2016-2017	2	-1	1	823	140	29	18	1010	-1012	-2
2017-2018	1	-9	-8	729	64	24	84	901	-1062	-161
Average	2	-4	-1	770	108	67	23	968	-1024	-56









MBR0065 Page 1 of 1 8/27/2018 9:24:40AM